


MONTHLY MEMBERSHIP PROGRESS REPORT

District 22 B

Results as of: 6/30/2016

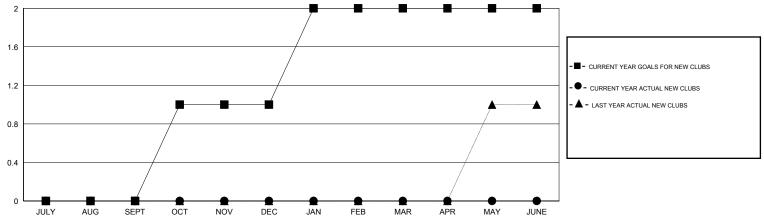


LOCATION MARYLANI	0	CATION	MARY	LAND
-------------------	---	--------	------	------

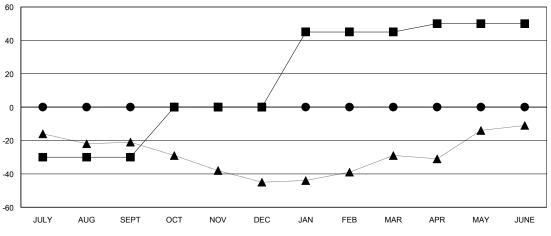
 $\mathsf{GMT}\;\mathsf{CA}\;1$

		Clubs					Members		
	RESUL	TS FOR 2016-2017				RESU	LTS FOR 2016-2017		
QUARTER	NEW CLUB GOAL	NEW CLUBS	DROPPED CLUBS	NET GAIN/LOSS	QUARTER	NEW MEMBER GOAL	CHARTER AND NEW MEMBERS ADDED	DROPPED MEMBERS	NET GAIN/LOSS
JULY/AUG/SEPT	0	0	0	0	JULY/AUG/SEPT	-30	0	0	0
OCT/NOV/DEC JAN/FEB/MAR	1 1	0	0	0 0	OCT/NOV/DEC JAN/FEB/MAR	30 45	0	0 0	0 0
APR/MAY/JUNE	0	0	0	0	APR/MAY/JUNE	5	0	0	0

GOALS AND ACTUAL NEW CLUBS CUMULATIVE



GOALS AND ACTUAL MEMBERS CUMULATIVE



-■-	CURRENT YEAR GOALS FOR NEW
MEMB	EDS.

- - CURRENT YEAR ACTUAL MEMBERS

- ▲ - LAST YEAR ACTUAL MEMBERS

DROPPED CLUBS: 0	
DROPPED MEMBERS	
DECEASED	0
CLUB CANCELLED	0
OTHER	0
TOTAL	0

0 CLUBS OF 0 ADDED 1 OR MORE NEW MEMBERS	GENDER DISTRIBU MALE FEMALE	0 (100.00%) 0 (100.00%) 0 (100.00%)
CLICK HERE FOR HEALTH ASSESSMENT DATA	FAMILY UNIT MEMBERS	0

HEAD OF HOUSEHOLD NON-HEAD OF HOUSEHOLD